Meeting in Kyiv, 15th of March, 2013







Data Sources on Migration – Hungary

Ágnes Erőss, Dávid Karácsonyi



Data sources on international migration flows in Hungary

Immigration flow data available on settlement level (source settlement and arriving settlement) (2001, 2008) collected by Office of Immigration and Nationality (BÁH) and on country and county level published by Hungarian Central Statistical Office (KSH) (1995-2012). On outmigration we have no data.

Foreigners means a foreign citizen having a residence permit, an immigration permit or a settlement permit who stayed in Hungary on 1 January of the given year.

	Country	County	Settlement
Immigration	1995-2012 published by KSH (http://www.ksh.hu/ docs/hun/xstadat/x stadat_eves/i_wnv n001a.html)	More detailed sociological data: 2001-2012 published by KSH	2001, 2008 – we have it already, collected by BÁH (every year)
Outmigration	no	no	no



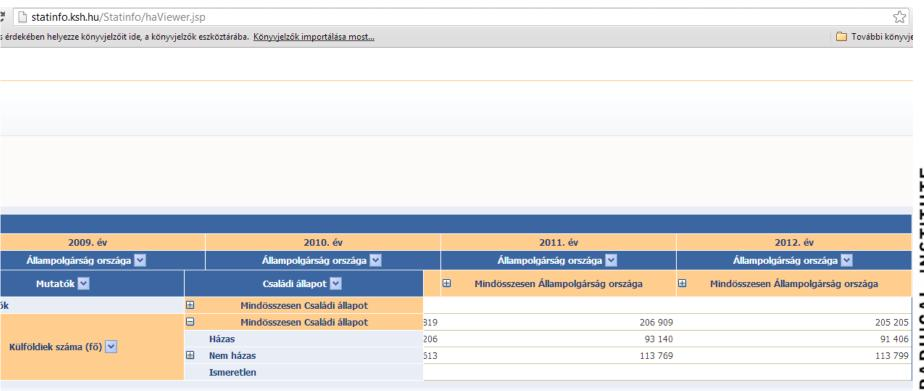
(http://www.ksh.hu/docs/hun/xstadat/xstadat_eves/i_wnvn001a.html)



1.6. Magyarországon tartózkodó külföldi állampolgárok földrészek, országok és nemek szerint, január 1. (1995−)* (2/2)

Földrész, ország	2004	2005	2006	2007	2008	2009	2010	2011	2012
				Férfi					
Európa	52 146	57 279	63 797	69 784	73 780	78 749	86 103	89 725	89 357
Ebből:									
Románia	27 071	32 683	32 802	33 401	33 225	33 753	39 009	41 730	40 918
Szerbiaª	6 640	7 303	6 624	4 588	7 334	9 250	9 150	8 654	7 0 2 1
Ukrajna	6 033	6 6 1 6	7 295	7 573	8 594	8 8 10	8 551	7810	7 122
Németország	2 853	2 380	4 6 5 6	7 104	7 034	8 378	9 835	10 551	11 460
Lengyelország	802	761	878	1 025	1 031	1 104	999	1 055	1 076
Oroszország	908	1 0 1 9	1 086	1 089	1 101	1 171	1 188	1 261	1 291
Szlovákia	704	401	1 521	1 761	2 056	2 653	2 637	2 922	3 199
Horvátország	494	476	439	463	501	534	557	575	593
Ausztria	508	337	979	1 413	1 650	1 9 1 5	2 355	2 482	2 585
Ázsia	8 207	8 455	10 242	10 899	12 371	13 117	13 750	14 390	14 658
Ebből: Kína	3 713	3 781	4 737	4 937	5 606	5 874	6 101	6 494	6 599
Amerika	1 403	1 435	1 633	1 685	1 949	1 982	2 613	2 826	2 895
Ebből: Egyesült Államok	979	946	1081	1 084	1 297	1 319	1 684	1827	1850
Afrika	1 109	1 197	1 386	1 370	1 438	1 512	1 856	2 010	2 229
Ausztrália és Óceánia ^b	252	286	303	335	400	464	397	536	186
Összesen	63 117	68 652	77 361	84 073	89 938	95 824	104 719	109 487	109 325
				Nő					
Európa	58 769	64 982	66 738	71 043	72 365	75 603	78 641	82 191	79 945
Ebből:									
Románia	28 605	34 846	33 381	33 550	32 611	32 615	33 711	35 148	32 602
Szerbiaª	5 727	6 340	5 487	3 871	6 387	7 765	8 047	7 647	6 205
Ukrajna	7 063	7 317	8 042	8 293	8 695	8 800	8 690	8 727	8 240
Németország	4 540	4 528	5 848	7 933	7 402	8 366	8 856	9 681	10 417
Lengyelország	1 394	1 417	1 486	1 656	1614	1 672	1 516	1 679	1 748
Oroszország	1 336	1 623	1 673	1 671	1 686	1 752	2 515	2 222	2 425
Szlovákia	1 768	824	2 0 7 6	2 515	2 888	3 453	3 787	4 375	4877

http://statinfo.ksh.hu/ - on-line database



GEOGRAPHICAL INSTITUTE
HAS Research Centre for Astronomy and Earth Sciences

Data collected by Office of Immigration and Nationality (BÁH) every year from people applying for residence permit (single questionaire – settlement of origin and residence address, age, gender, marital status, education)

	A	В	ВС		Е	F	G
4							
5	talanülás	ne	m	ä			
6	település	1	2	összesen			
7		3	3	6			
8	*	3	1	4			
9	-	19	3	22			
10	ABAJ	0	1	1			
11	ABRANKA	1	0	1			
12	AHALI-TERZSOLA	0	1	1			
13	AHATANI	0	1	1			
14	AHTUBINKA	0	1	1			
15	AHTUBINSK	1	0	1			
16	AJKA	0	1	1			
17	AKKERNAN	0	1	1			
18	AKLI	3	5	8			
19	AKLI MEGYE	0	1	1			
20	AKLI-HEGY	2	1	3			
21	AKLIHEGY	11	5	16			
22	AKLITANYA	0	1	1			
23	AKNA SZLATINA	0	1	1			
24	AKNA-SZLATINA	1	1	2			
25	AKNASZCATINA	0	1	1			
26	AKNASZFALINA	1	0	1			
27	AKNASZLATINA	46	65	111			
28	AKNASZLATINKA	0	1	1			
29	AKNÁSZLATINA	1	0	1			
30	AKTYUBINSZK	1	1	2			
31	ALCHEVSK	1	0	1			
32	ALCHEVSK-LUGANSZKAJA OBL0	0	1	1			
33	ALCSEVSZK	1	4	5			
14 -4	Ukran 😕						

GEOGRAPHICAL INSTITUTE

HAS Research Centre for Astronomy and Earth Science



What sort of sociological data are registered?

Immigra tion	Country level (Hungary) by country of origin published by KSH, 1995-2012	County level - and by country of origin published by KSH, 2001-2012	Settlement level and by settlement of origin (2001, 2008) collected by BÁH
Age		0-14, 15-39, 40-59, 60-x	0-18, 19-24, 25-39, 40-49, 50-59, 60-x
Gender	Female, male 1995- 2012	Female, male, 2001-2012	Female, male, 2001, 2008
Marital status		Married/non married	Married/non married
Education			lower (ISCED 1-2), middle (ISCED 3-4), and higher (ISCED 5-7) by BÁH
Economic situation		Foreign tax payers by citizenship collected by NAV (http://en.nav.gov.hu/)	Occupation based on structure of ISCO-88

Visegrad Fund

HAS Research Centre for Astronomy and Earth Sciences

Tax-payer comparative table by county and citizens, 2007

II	Number of all tax	Taxable income	Foreign tax-payers					
Hungarian county	payers	per capita (HUF)	Ukrainian	All				
Budapest	759 360	638 083	3 291	32 036				
Baranya	169 041	289 332	50	1 334				
Bács-K	227 188	263 798	151	2 015				
Békés	161 601	237 811	64	1 151				
Borsod-A-Z	277 197	288 442	135	1 196				
Csongrád	182 817	298 582	96	2 984				
Fejér	207 272	367 202	147	2 118				
Győr-M-S	212 858	340 320	162	2 864				
Hajdú	226 311	287 685	245	1 802				
Heves	135 760	310 157	119	1 187				
Komárom-E	151 416	358 457	90	2 146				
Nógrád	87 407	264 147	25	521				
Pest	514 948	421 507	1 150	10 735				
Somogy	136 964	253 000	34	830				
Szabolcs-Sz-B	211 950	250 575	819	1 983				
Jász-N-Sz	168 124	272 844	92	803				
Tolna	104 360	291 682	37	708				
Vas	130 716	300 813	34	705				
Veszprém	174 841	289 702	81	1 063				
Zala	138 475	279 140	110	862				
Abroad			250	18 034				
Together	4 378 606	373 033	7 182	87 077				



Basic data analysis – Hungary

Ágnes Erőss, Dávid Karácsonyi

Which sending countries are typical in your country? Which countries are preferred from the EaP?

Evaluation of role and size of migration from EaP to V4 countries.

														%				
1995	1996	1997	1998	1999	2000	2001	2002	2003	2004	2005	2006	2007	2008	2009	2010	2011	2012	
50	47	43	42	38	37	38	39	41	43	48	43	40	38	36	37	37	36	
11	12	11	10	10	10	12	10	10	10	10	8	5	8	9	9	8	6	
3	3	4	5	7	7	8	8	9	10	10	10	10	10	10	9	8	7	1
5	6	6	6	6	6	7	7	6	6	5	7	9	8	9	9	10	11	Ë
0	1	1	2	2	2	2	2	2	2	2	2	2	2	2	2	2	2	NCT
0	0	0	1	1	1	1	2	1	2	1	2	3	3	3	3	4	4	=
0	0	1	1	1	1	1	1	1	1	0	1	1	1	2	2	2	2	7
20	19	19	18	18	17	17	16	16	13	11	12	15	14	13	13	13	14	10 V
3	3	5	5	6	6	5	6	6	5	5	6	5	6	6	6	6	6	פטע
4	5	6	6	7	7	6	6	6	6	6	6	6	7	7	7	7	7	1
	50 11 3 5 0 0 20 3	50 47 11 12 3 3 5 6 0 1 0 0 0 0 20 19 3 3	50 47 43 11 12 11 3 3 4 5 6 6 0 1 1 0 0 0 0 0 1 20 19 19 3 3 5	50 47 43 42 11 12 11 10 3 3 4 5 5 6 6 6 0 1 1 2 0 0 0 1 0 0 1 1 20 19 19 18 3 3 5 5	50 47 43 42 38 11 12 11 10 10 3 3 4 5 7 5 6 6 6 6 0 1 1 2 2 0 0 0 1 1 0 0 1 1 1 20 19 19 18 18 3 3 5 5 6	50 47 43 42 38 37 11 12 11 10 10 10 3 3 4 5 7 7 5 6 6 6 6 6 0 1 1 2 2 2 0 0 0 1 1 1 0 0 1 1 1 1 20 19 19 18 18 17 3 3 5 5 6 6	50 47 43 42 38 37 38 11 12 11 10 10 10 12 3 3 4 5 7 7 8 5 6 6 6 6 6 7 0 1 1 2 2 2 2 0 0 0 1 1 1 1 0 0 1 1 1 1 1 20 19 19 18 18 17 17 3 3 5 5 6 6 5	50 47 43 42 38 37 38 39 11 12 11 10 10 10 12 10 3 3 4 5 7 7 8 8 5 6 6 6 6 6 7 7 0 1 1 2 2 2 2 2 2 0 0 0 1 1 1 1 1 2 0 0 1 1 1 1 1 1 1 20 19 19 18 18 17 17 16 3 3 5 5 6 6 5 6	50 47 43 42 38 37 38 39 41 11 12 11 10 10 10 12 10 10 3 3 4 5 7 7 8 8 9 5 6 6 6 6 7 7 6 0 1 1 2 2 2 2 2 2 2 0 0 0 1 1 1 1 1 1 1 1 1 20 19 19 18 18 17 17 16 16 3 3 5 5 6 6 5 6 6	50 47 43 42 38 37 38 39 41 43 11 12 11 10 10 10 12 10 10 10 3 3 4 5 7 7 8 8 9 10 5 6 6 6 6 7 7 6 6 0 1 1 2 2 2 2 2 2 2 2 0 0 0 1 1 1 1 1 1 1 1 20 19 19 18 18 17 17 16 16 13 3 3 5 5 6 6 5 6 6 5	50 47 43 42 38 37 38 39 41 43 48 11 12 11 10 10 10 12 10 10 10 10 3 3 4 5 7 7 8 8 9 10 10 5 6 6 6 6 7 7 6 6 5 0 1 1 2 1 2 1 2 1 2 1 2 1 0 0 1 1 1 1 1 1 1 1 1 1 1 1 1 0 1 1 1 1 1 1	50 47 43 42 38 37 38 39 41 43 48 43 11 12 11 10 10 10 12 10 10 10 10 8 3 3 4 5 7 7 8 8 9 10 10 10 5 6 6 6 6 7 7 6 6 5 7 0 1 1 2 1 2 1 2 1 2 1 2 1 1 1 1	50 47 43 42 38 37 38 39 41 43 48 43 40 11 12 11 10 10 10 12 10 10 10 10 8 5 3 3 4 5 7 7 8 8 9 10 10 10 10 5 6 6 6 6 7 7 6 6 5 7 9 0 1 1 2 1 2 1 2 1 1	50 47 43 42 38 37 38 39 41 43 48 43 40 38 11 12 11 10 10 10 12 10 10 10 10 8 5 8 3 3 4 5 7 7 8 8 9 10 10 10 10 10 10 5 6 6 6 6 7 7 6 6 5 7 9 8 0 1 1 2 1 2 1 <th>1995 1996 1997 1998 1999 2000 2001 2002 2003 2004 2005 2006 2007 2008 2009 50 47 43 42 38 37 38 39 41 43 48 43 40 38 36 11 12 11 10 10 10 12 10 10 10 10 8 5 8 9 3 3 4 5 7 7 8 8 9 10 <</th> <th>1995 1996 1997 1998 1999 2000 2001 2002 2003 2004 2005 2006 2007 2008 2009 2010 50 47 43 42 38 37 38 39 41 43 48 43 40 38 36 37 11 12 11 10 10 10 12 10 10 10 10 8 5 8 9 9 3 3 4 5 7 7 8 8 9 10 10 10 10 10 10 9 5 6 6 6 6 7 7 6 6 5 7 9 8 9 9 0 1 1 1 1 2<!--</th--><th>1995 1996 1997 1998 1999 2000 2001 2002 2003 2004 2005 2006 2007 2008 2009 2010 2011 50 47 43 42 38 37 38 39 41 43 48 43 40 38 36 37 37 11 12 11 10 10 10 12 10 10 10 10 8 5 8 9 9 8 3 3 4 5 7 7 8 8 9 10 10 10 10 10 10 9 8 5 6 6 6 6 7 7 6 6 5 7 9 8 9 9 10 0 0 1 1 1 1 2 1 2 2 2 2 2 2 2 2 2 2 2 2 2 2 2 2 <t< th=""><th>1995 1996 1997 1998 1999 2000 2001 2002 2003 2004 2005 2006 2007 2008 2009 2010 2011 2012 50 47 43 42 38 37 38 39 41 43 48 43 40 38 36 37 37 36 11 12 11 10 10 10 10 10 8 5 8 9 9 8 6 3 3 4 5 7 7 8 8 9 10 10 10 10 10 9 8 7 5 6 6 6 6 7 7 6 6 5 7 9 8 9 9 10 11 0 1 1 1 1 2 1 2 2 2 2 2 2 2 2 2 2 2 2 2 2 2 2 <</th></t<></th></th>	1995 1996 1997 1998 1999 2000 2001 2002 2003 2004 2005 2006 2007 2008 2009 50 47 43 42 38 37 38 39 41 43 48 43 40 38 36 11 12 11 10 10 10 12 10 10 10 10 8 5 8 9 3 3 4 5 7 7 8 8 9 10 <	1995 1996 1997 1998 1999 2000 2001 2002 2003 2004 2005 2006 2007 2008 2009 2010 50 47 43 42 38 37 38 39 41 43 48 43 40 38 36 37 11 12 11 10 10 10 12 10 10 10 10 8 5 8 9 9 3 3 4 5 7 7 8 8 9 10 10 10 10 10 10 9 5 6 6 6 6 7 7 6 6 5 7 9 8 9 9 0 1 1 1 1 2 </th <th>1995 1996 1997 1998 1999 2000 2001 2002 2003 2004 2005 2006 2007 2008 2009 2010 2011 50 47 43 42 38 37 38 39 41 43 48 43 40 38 36 37 37 11 12 11 10 10 10 12 10 10 10 10 8 5 8 9 9 8 3 3 4 5 7 7 8 8 9 10 10 10 10 10 10 9 8 5 6 6 6 6 7 7 6 6 5 7 9 8 9 9 10 0 0 1 1 1 1 2 1 2 2 2 2 2 2 2 2 2 2 2 2 2 2 2 2 <t< th=""><th>1995 1996 1997 1998 1999 2000 2001 2002 2003 2004 2005 2006 2007 2008 2009 2010 2011 2012 50 47 43 42 38 37 38 39 41 43 48 43 40 38 36 37 37 36 11 12 11 10 10 10 10 10 8 5 8 9 9 8 6 3 3 4 5 7 7 8 8 9 10 10 10 10 10 9 8 7 5 6 6 6 6 7 7 6 6 5 7 9 8 9 9 10 11 0 1 1 1 1 2 1 2 2 2 2 2 2 2 2 2 2 2 2 2 2 2 2 <</th></t<></th>	1995 1996 1997 1998 1999 2000 2001 2002 2003 2004 2005 2006 2007 2008 2009 2010 2011 50 47 43 42 38 37 38 39 41 43 48 43 40 38 36 37 37 11 12 11 10 10 10 12 10 10 10 10 8 5 8 9 9 8 3 3 4 5 7 7 8 8 9 10 10 10 10 10 10 9 8 5 6 6 6 6 7 7 6 6 5 7 9 8 9 9 10 0 0 1 1 1 1 2 1 2 2 2 2 2 2 2 2 2 2 2 2 2 2 2 2 <t< th=""><th>1995 1996 1997 1998 1999 2000 2001 2002 2003 2004 2005 2006 2007 2008 2009 2010 2011 2012 50 47 43 42 38 37 38 39 41 43 48 43 40 38 36 37 37 36 11 12 11 10 10 10 10 10 8 5 8 9 9 8 6 3 3 4 5 7 7 8 8 9 10 10 10 10 10 9 8 7 5 6 6 6 6 7 7 6 6 5 7 9 8 9 9 10 11 0 1 1 1 1 2 1 2 2 2 2 2 2 2 2 2 2 2 2 2 2 2 2 <</th></t<>	1995 1996 1997 1998 1999 2000 2001 2002 2003 2004 2005 2006 2007 2008 2009 2010 2011 2012 50 47 43 42 38 37 38 39 41 43 48 43 40 38 36 37 37 36 11 12 11 10 10 10 10 10 8 5 8 9 9 8 6 3 3 4 5 7 7 8 8 9 10 10 10 10 10 9 8 7 5 6 6 6 6 7 7 6 6 5 7 9 8 9 9 10 11 0 1 1 1 1 2 1 2 2 2 2 2 2 2 2 2 2 2 2 2 2 2 2 <

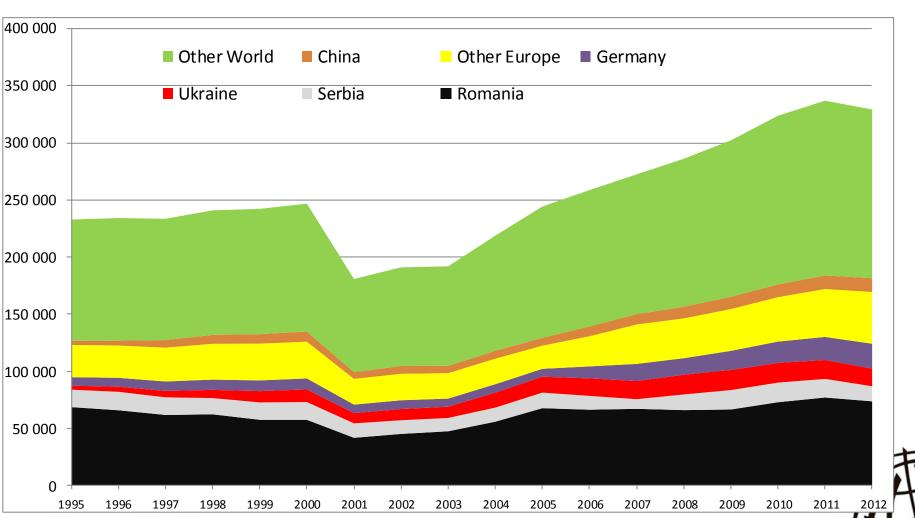




Which sending countries are typical in your country? Which countries are preferred from the EaP?

GEOGRAPHICAL INSTITUTE
HAS Research Centre for Astronomy and Earth Sciences

Foreign citizens in Hungary



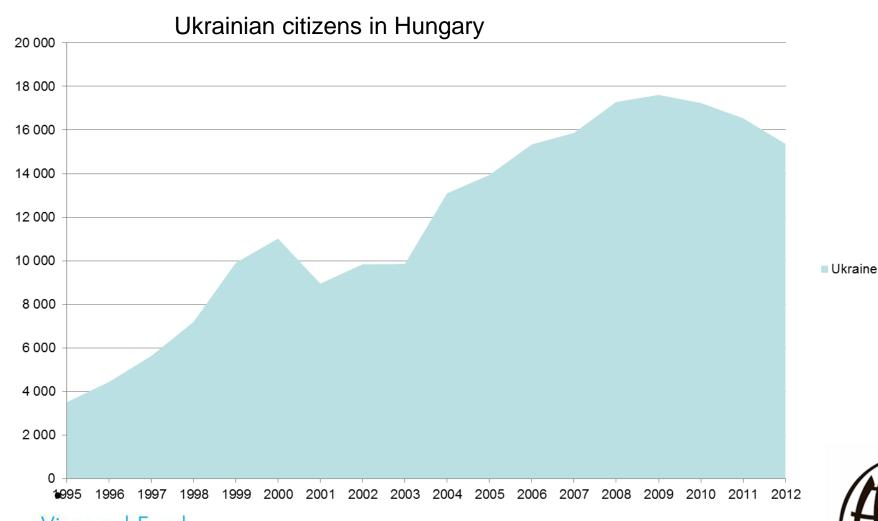
- From all groups with different status: 2/3 of them is from Romania, former Yugoslavia, post-Soviet states and China
- From Romanian citizens 80%, from Ukrainian citizens 50-60%, from former Yugoslavian states 70-80% is ethnic Hungarian
- Thus majority of migrants arriving to Hungary is ethnic Hungarian →
 migration and refugee affairs are joined and intermingled with national
 political questions and strategy

GEOGRAPHICAL INSTITUTE



Which sending countries are typical in your country? Which countries are preferred from the EaP?

Have inflows from EaP to V4 changed as a result of the global economic downturn?



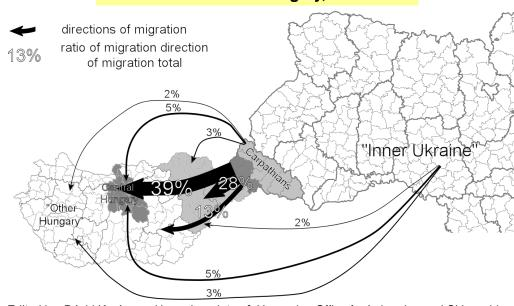
Spatial location of migration from Ukraine to Hungary



Main directions of the migration from the Ukraine to Hungary, 2008







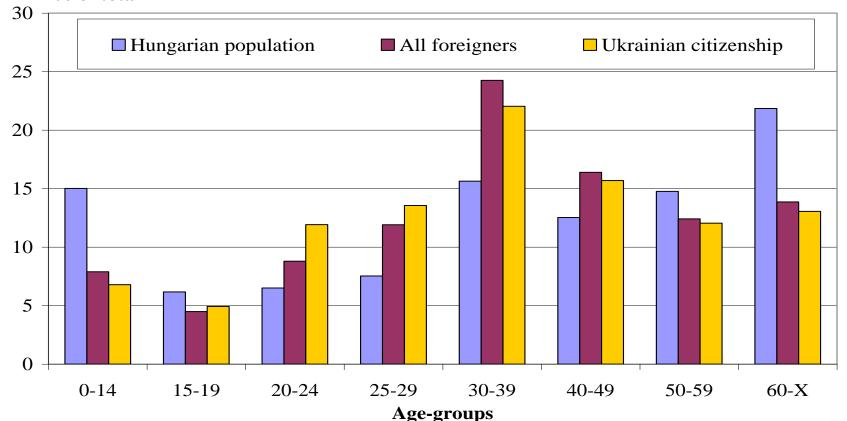
Edited by: Dávid Karácsonyi based on data of Hungarian Office for Imigration and Citizenship

Ukrainian citizens staying in Hungary with settlement of origin in Zakarpattya oblast, 2001, 2008

Data source: BÁH, Hungarian Office for Imigration and Citizenship Author: Dávid Karácsonyi, Áron Kincses, Cartography: Zsolt Bottlik/MTA FKI What kind of immigrant gender and age groups can be specialized?

What kind of immigrant groups can be specialized from EaP?



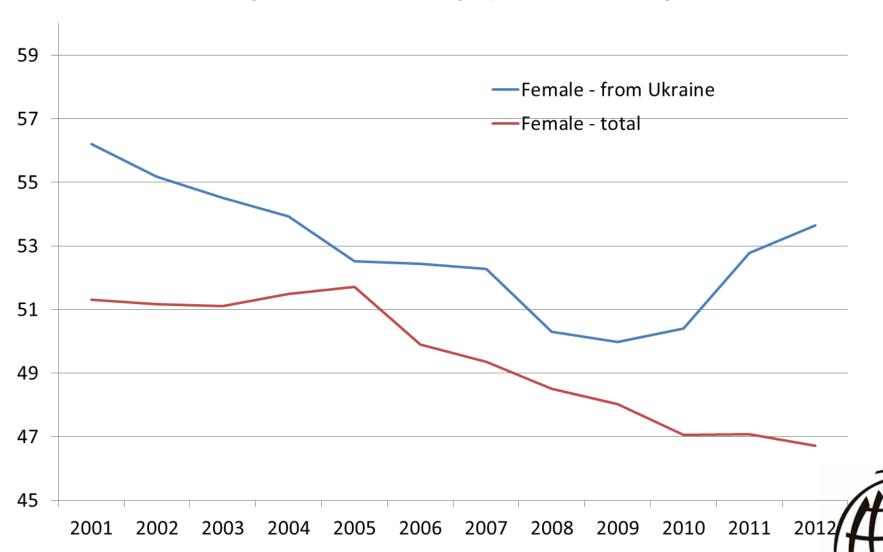


Visegrad Fund

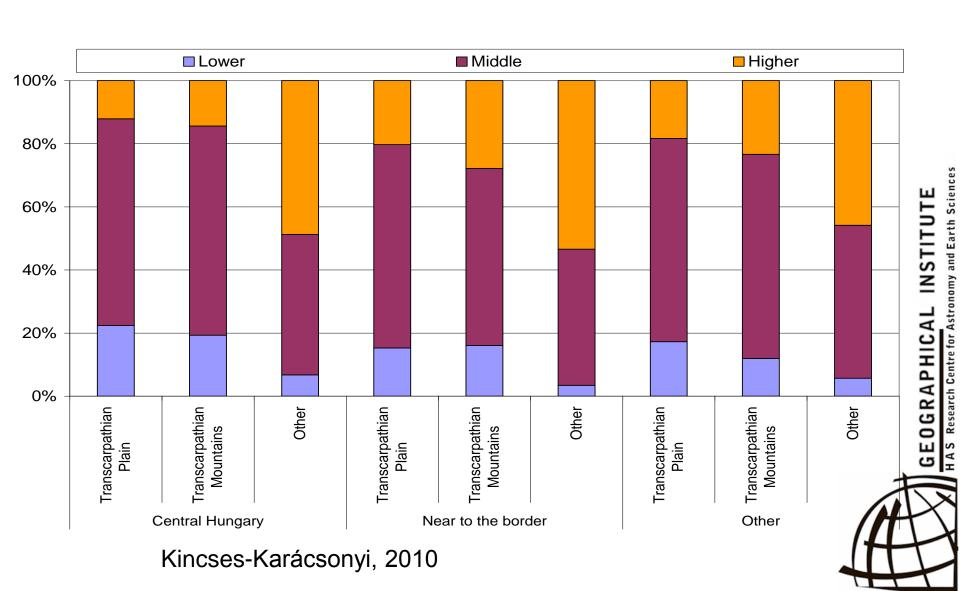
Kincses-Karácsonyi, 2010

What kind of immigrant gender and age groups can be specialized?

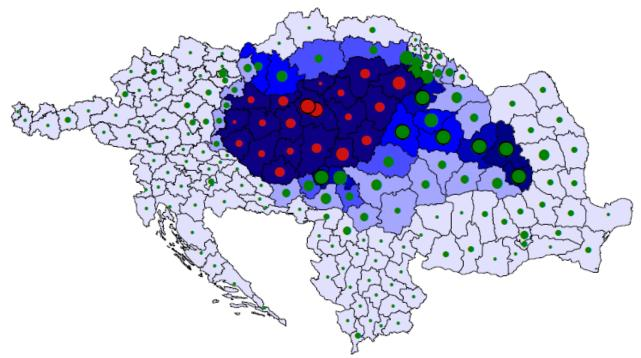
Ratio of female foreign residents in Hungary from total foreign residents (%)



Ukrainian citizens in Hungary by education attainments and spatial classifications, 1 January 2008



3. Ábra: Szomszédos országokból Magyarországra irányuló vándorlások NUTS3 szinten, 2008. január 1.

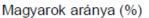



Magyarországon tartózkodó külföldiek száma a jelenlegi lakóhely szerint

- 1 1500
- 1501 3000
- 3001 5000
- 5001 10000
- 10001 -

Magyarországon tartózkodó külföldiek száma az elvándorlás helye szerint

- 1 50
- 51 250
- 251 1000
- 1001 2500
- 2501 5000
- 5001 -



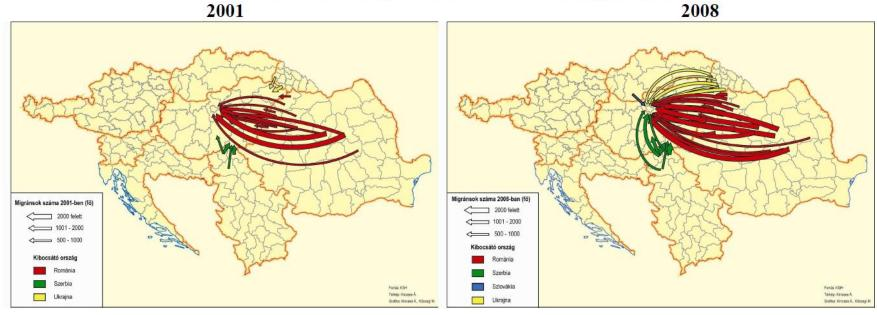






Are there any special ethnic/religious groups of immigrants in your country from EaP?

4. Ábra: Területi kapcsolatok a forrás és célrégiók között





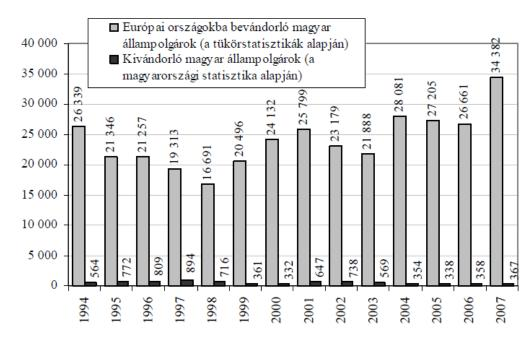
Magyar kivándorlás Németországba (fő)

45 000
40 000
35 000
25 000
26 000
15 000
1996 1997 1998 1999 2000 2001 2002 2003 2004 2005 2006 2007 2008 2009 2010 2011

(Forrás: Destatis.de)

Nettó vándorlás (jobb tengely)

Has your country experienced an increase or decrease of citizens returning or leaving your country due to the economic situation in the country?



Forrás: Eurostat 2009; Demográfiai évkönyvek.

II. A Magyarországról kivándorló és az európai országokba bevándorló magyar állampolgárok száma, 1994–2007 Number of Hungarian citizens emigrating from Hungary and immigrating into European countries, 1994–2007



Bevándorlás

Source: Gödri-Tóth 2010



Migration policy analysis – Hungary

Ágnes Erőss



Is your country has any special administrative policy for migrants from EaP? (resident permit, citizenship etc)

1988-1997

Unexpected problems → quick, practical measures

- Legislation only follows the contemporary events
 - first legal statutes (49/1988): only establish Office for Refugee Affairs
- 1st March 1989: join to Geneva Convention on Refugees: first step to develop a refugee policy in harmony with international legal norms
- 1989. XXIX. law on im- and emigration
- 1993. LXXXVI law first, complex legislation

establish the Office for Refugee and Migration

- 1997.CXXXIX on refugee law
 - Establish three category of immigrants.
 - Refugee
 - Beneficiary of subsidiary protection
 - Authorized to stay
- No territorial restriction
- Visegrad Fund



GRAPHICAL INSTITUTE

EU accession – framing Hungarian law to EU law

- 2000 Office of Immigration and Nationality
 - Refugee and migrant policy/administration reorganized under civic controll and administration
- 2001 XXXIX on Entry and Residence of Aliens
 - The first which tried to regulate all spheres of migrant affairs under one law, in harmony with EU normes
- At the same time: legislation on EU has developed quickly, in parallel Hungary tried to adopt the new (and still changing) regulations
- 2007. I. on the Entry and the Residence of persons with the right of free movement and residence
 - For EEA citizens
- 2007. II. on the Entry and stay of third country nationals
- Based on "acquis communitaire"
- Majority of immigrants are ethnic Hungarians, this legislation makes difference between Hungarians arriving from EEA and third countries
- Visegrad Fund



Present legislation of legal migration

- 2007. I. for EEA citizens NO VISA
- Residence:
 - Staying less than 3 months: without registration
 - Staying longer than 3 months: registration certificate undetermined validity (e.g. work, study)
 - Third-country national family members of Hungarian and EEA citizens: obligatory to have permanent residence card. (max. for 5 years)
 - After 5 years of permanent residence EEA citizens can have *EEA residence permit*





Present legislation of legal migration

- 2007. II. For third country citizens: member state are allowed to regulate
- VISA IS OBLIGATORY
- Strict conditions:
 - Financial resources for accomodation, stay and for return to their countries of origin (50-60 EUR, Mo. 1000 HUF)
 - Healthg care insurance costs
- Visa types over 3 months:
 - Seasonal employment visa (agricultural):
 - For one year, the employee claims
 - National visa: (<u>Ukraine</u>, Serbia, Croatia)
 - Free of charge, for 5 years, can be prolonged
 - Cultivations of cultural relations NO valid for work, study
 - Instead of dual citizenship

Visegrad Fund

GEOGRAPHICAL INSTITUTE

Eastern partners (Belarus, Georgia, Ukraine, Moldova) and the Visegrad Countries

Is your country has special policy easing migration of co-ethnics from EaP?

- Constitution 6§ 3. "clause of responsibility" (1989): Dilemmas in the migration and national political interests
 - The Hungarian government in power feels responsibility for the Hungarian minorities abroad and foster the cultivation of relations with Hungary

Dilemmas:

1. demographical pressure

Main source: Hungarians in neighbouring countries

BUT: decreasing number of ethnic Hungarians abroad jeoperdizes the subsistence of these Hungarian communities

- Hungarian governments during and followig the EU accession is tried to favour the ethnic migrants
- 2. These demographic-migration processes confront the national political requirement of maintaining the Hungarian communities in their homeland
 - Tools: Hungarian govermental and state related subsidiary system (e.g.education)
- 3. Symbolic contents and practical measures of belonging to Hungarian nation
 - Statuslaw, Hungarian certificate
 - Dual citizenship, since 2010: Re-Naturalization
- Visegrad Fund





Is your country has special policy easing migration of co-ethnics from EaP?

- Status law (2001. LXII.)
 - Subsidiaries both on Hungary and homeland
 - Cultural, scientific, travel allowance
 - Three months work permit
- Hungarian certificate
 - Hungarian affilitian is needed to be certified (language, state or church recognize him/her as Hungarian)
 - Travel allowance
 - Simplified visa claiming
- Dual citizenship 2010
 - Referendum 5.12, 2004, futile







Is your country has special policy easing migration of co-ethnics from EaP?

1993. LV. on Hungarian citizenship – changes in 2010

<u>Citizenship</u>

- lus sanguinis
- Naturalization
 - Who never has been Hungarian citizen before
 - At least 8 years with residence permit in Hungary
 - (plan: for 250 000 EUR anyone can buy Hungarian citizenship)

Re-naturalization

- Former Hungarian citizens and their offsprings
- Permanent residence in Hungary is not necessary any more
- Until december 2012: 370 000
- From March 2013: spouse of a Hungarian citizen at least for ten years/minimum 5 years and they have their own children.
- Visegrad Fund



Are there any special scholarship programs for students, postgraduates, PhDs from EaP to study in V4?

- International, but state related: Visegrad Scholarship Programme
- Governmental background: Balassi Institute scholarship programmes for ethnic Hungarians living in neighbouring countries
 - Márton Áron Special College Network: offer free univerity studies, if the participant returns to homeland after graduation BUT: there is no restriction good example for the unclear migration and nation policy
- (Central European University)





Has your country experienced a rise of unemployment? If there has been a general rise in unemployment, do you still have sectors where there is a shortage of labor? What are those sectors? Do you have a policy to address those shortages?

Do you have lack of skilled labour force caused by outmigration? Which are the problematic sectors?

- Medical workers, nurses, doctors

2009 law on medical higher education – to reduce outmigration of young graduate medical workers (doctors) (resident contracts)

Has your country recently changed its migration policy or regulations due to the economic situation?

Radical changes in higher education in end of 2012: a **new higher education law**, changes/cut the number of state-funded courses (social sciences, law and economics). **Students contract for state-budget students** for stopping brain-drain are planned.



Do you have any agreement with EaP countires on social services for EaP pensioners staying in your country?

Is there any policy on pensioner migration?

Agreement between USSR and Hungary – 1963, on mutual recognition of working time for calculating of pension (valid for all former Soviet citizens and all USSR successor states except Moldova, Uzbekhistan, and the Baltic states.

Ukrainian pensioners coming to Hungary may get their pensions in Hungary according to the years they worked in Ukraine. The pension is paid in Forint on the bases of Hungarian laws according to age and scale. In total only around 1,837 (OEP Data 2009) Ukrainians receive a pension in Hungary. In Ukraine you may get pension according to the years you paid in Hungary into the pension fund. - METOIKOS Project







Do you run policies supporting immigrants from EaP in finding legal employment in your country? Could you give examples of such policies? No

Are there any special programs to attract high skilled workforce? What are the target groups? (PhDs, health care workers etc.)

- Momentum Programme, HAS, financed by state
- very limited scope (2012 only 140 applications, 34 winners)

Is there any special program/policy to attract cheap/seasonal labour force? What are the target groups? (agriculture, construction workers etc.)

Not on state level





Do you have any specialized programme to integrate people from the EaP? Do you have any governmental/local government, etc. program on help the social integration of EaP immigrants? (finding legal employment etc.)

- Not specialized for EaPs

Have your country negotiated and signed agreements on recognition of qualifications and skills of migrants from EaP residing in your country?

- Not specialized to EaPs

What is the definition of circular migration in your country? Do you have one in your policy framework?

- there is no definition, no policy preference

